

台塑石化股份有限公司

2018年 第二季業績報告

Aug. 2018











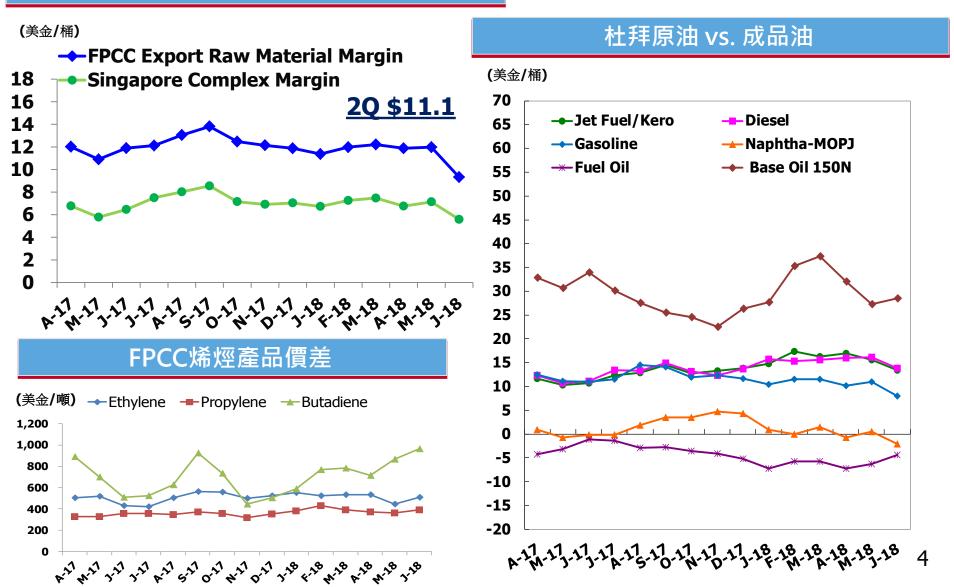
	2Q18	1Q18	QoQ	1H2018	1H2017	ΥοΥ			
營業收入	192,328	182,076	5.6%	374,404	303,403	23.4%			
營業利益	28,666	22,045	30.0%	50,711	42,743	18.6%			
凈利	25,216	18,303	37.8%	43,519	34,673	25.5%			
每股盈餘	2.65	1.92	0.73	4.57	3.64	0.93			
各事業部營收	占比		2Q18 0.4%						
<u>1Q18</u>	0.4 29.9% 64.7%	%	5.6%						
■ R	efinery Olefin Utility	Others		Refinery Olefin Utility Others					





FPCC vs. 新加坡

Source: Reuters, ICIS, IHS, company data







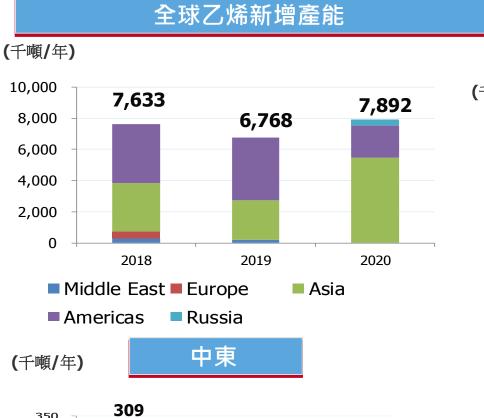
Source: IEA, PIRA, company research

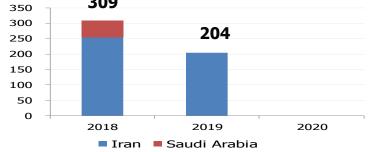
2018-2019 全球新增產能及需求成長 2018 2019 (千桶/日) (千桶/日) 790 1219 $1,400\\1,200\\1,000\\800\\600\\400\\200$ 800 590 720 600 423 170**219** 400 240 180**290** 310 130 110**184** 100 78 21 66 200 40 7 0 0 Africa Anerica curoperfeu nidde fast America ASIO ASIR FUTOPERFSU NIDDE ERST Africa Oil Demand Growth Expansion Oil Demand Growth Expansion 煉油新增產能 2019 2018 原油需求成長 Global 1,331 1,766 (KB/D) 2018 2019 423 Asia 1,219 Global 1,360 1,430 China 900 230 Asia 720 790 India 36 0 5 283 193 Others

石化產業展望

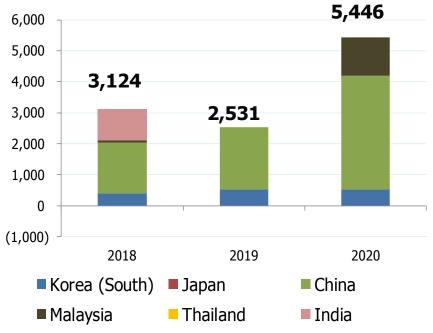


Source: IHS Chemical, Company data



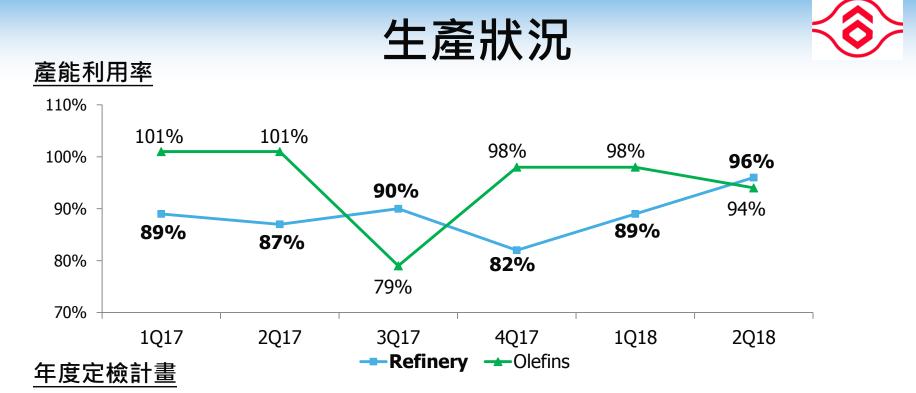


(千噸/年)

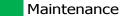


亞洲新增產能

6



	2018 1H					2018 2H						
	Jan	Feb	Mar	Apr	May	Jun	Jul	Aug	Sep	Oct	Nov	Dec
CDU #1 (180K bpd)												
CDU #2 (180K bpd)												
CDU #3 (180K bpd)												
RDS #1 (80.5K bpd)												
RDS #2 (80.5K bpd)												
RCC #1 (84K bpd)												
RCC #2 (84K bpd)												
Base Oil (14 k bpd)												
Olefin #1 (0.7mta)												
Olefin #2 (1.035mta)												
Olefin #3 (1.2mta)												







計畫	主要產品	目前產能	新增產能	完工日期	總投資金額
МТВЕ	МТВЕ	7,650 (桶/日)	8,100 (桶/日)	2019	NTD \$ 2 Bn
JV with Idemitsu	HHCR (氫化石油樹脂)	new	36,000 (噸/年)	2019	NTD \$ 4.3 Bn





- This document has been prepared by Formosa Petrochemical Corporation ("FPCC" or the "Company") solely for meetings with potential investors
- The information contained in this document has not been independently verified. No representation or warranty express or implied is made as to, and no reliance should be placed on, the fairness, accuracy, completeness or correctness of such information or opinions contained herein. None of the Company nor any of its respective affiliates, advisers or representatives shall have any liability whatsoever (in negligence or otherwise) for any loss howsoever arising from any use of this document or its contents or otherwise arising in connection with this document
- This document does not constitute an offer or invitation to purchase or subscribe for any securities in the Company and neither any part of it shall form the basis of or be relied upon in connection with any contract or commitment whatsoever. Any decision to purchase securities in the offering should be made solely on the basis of the information contained in the Offering Circular
- included in this document contain forward-looking statements and information relating to the Company. The Company has generally identified forward-looking statements by the use of terms such as "may", "might", "will", "expect", "intend", "plan", "estimate", "anticipate", "believe" or similar words or phrases. The Company bases these statements and financial information on its beliefs as well as its assumptions made using information currently available to it. Because these statements and financial information necessarily involve risks, uncertainties and assumptions. Actual future performance could differ materially from these forward-looking statements and financial information to reflect the results of any revisions of forward-looking statements and financial information to reflect future events. The Company cautions investors not to place undue reliance on these forward-looking statements. All written and oral forward-looking statements attributable to the Company or persons acting on the Company's behalf are qualified in their entirety by these cautionary statements
- No part of this document may be distributed, reproduced or transmitted to any third party

